Reserved for holes (paper version)

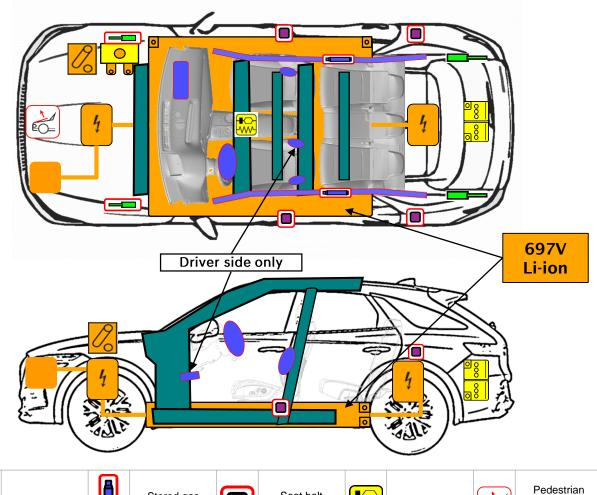
Genesis GV70

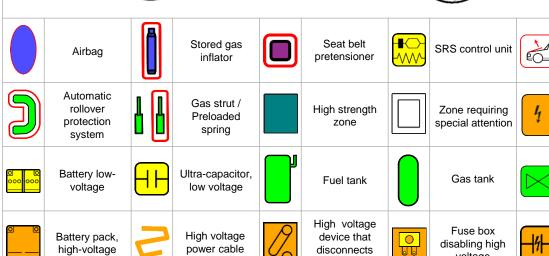
SUV, 5 doors From November 2021











ID No. KNA-CV1-RSB-01-202206 Version No. 01

high voltage

Version date 06/2022

voltage

Page 1 of 4

protection active

system

High voltage

component

Safety value

High voltage

ultra capacitor


1. Identification / recognition



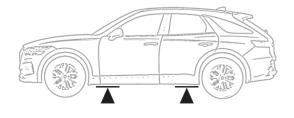


2. Immobilisation / stabilisation / lifting

■ Immobilisation



- 1. Chock the wheels and pull the switch to set the parking brake.
- Lifting points under the vehicle:





2. For automatic vehicles the shift lever to the park(P) position.



3. Disable direct hazards / safety regulations

■ Access to the battery





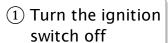


1. Press and hold the tailgate open button



2. remove the clip (A) and release the cover (B)

Disabling procedureLow voltage battery





② Disconnect the negative(-) terminal



③ Disconnect the positive(+) terminal



① Open cover of the fuse box in the PE compartment



② Pull up the yellow lever in the high voltage cut-off switch





4. Access to the occupants

■ Seat adjustment



■ Steering column adjustment



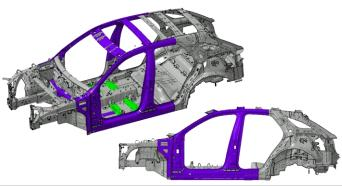


Glass




1-2 : Laminated / 3 : Tempered, Laminated(OPT) / 4-5 : Tempered ■ Vehicle Body Hardened Steel(100K↑)





5. Stored energy / liquids / gases / solids





When coolant leaks from the battery pack, it can become unstable with risk of thermal runaway. Check battery pack temperature with thermal imaging camera.



ID No. KNA-CV1-RSB-01-202206 Version No.

Version date 06/2022

6. In case of fire



Use large amount of water











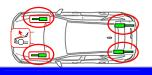




BATTERY RE-IGNITION!

■ Gas Strut / Preloaded spring / Pedestrian protection active system

Risk of missile effect of hood and tailgate.



7. In case of submersion



Do not touch any of the high-voltage components or cables including the high voltage cut-off switch, as doing so poses an electrocution hazard. Work on the vehicle only after the vehicle has been pulled out of the water.

8. Towing / transportation / storage







Location front hook Location rear hook





Not OK:





STORE AT SAFE DISTANCE FROM OTHER VEHICLES!

10. Explanation of pictograms used

4	Electric vehicle	A	Warning, Electricity
	General warning sign		Flammable
	Corrosives		Hazardous to the human health
	Explosive		Acute toxicity
*	Air-conditioning component	*	Warning; low temperature
	Use thermal Infrared camera	(Sept.)	Use water to extinguish the fire
	Bonnet		