
GENESIS ELECTRIFIED GV70

All prices are retail prices of Genesis Motor Deutschland GmbH with delivery and registration fees, including VAT. Including our 5 Year Care Plan and 5 years' warranty, according our 5 year Care Plan and warranty terms and conditions.


CTRIFIED GV70	Model Line	Þ	Colour 🕨 Wheels & Tyres Doptional Equipment
Model Line	Price		Main standard features
	AWD 360 kW (490 PS) 69,580 €1 Electric energy consumption (combined): 19.2 kWh/100km; CO ₂ emissions (combined): 0 g/km; Electric Range (combined): 455 km. ²	Exterior	Dual front LED headlamps (low & high projection) • LED Daytime Running Light (DRL) • LED rear stop lamp • LED rear fog lamps • LED rear combination lamp • Lighting backup guidelines • Exterior mir electrical adjustment, heated & electrical folding • Outside door handles chrome coating • Upper chrome radiator grille • Auto headlights & dusk sensor • Front side laminated glass • Windshield acoustic fi Puddle lamp with logo
		Wheels	Front & rear brake ventilated disc • Alloy wheels 19 inch • Tire pressure monitoring system • Preview ECS (Electronic Control Suspension) • Temporary Mobility Kit (TMK)
		Interior	Cup holder center armrest • Leather steering wheel • Cloth headlining • Cloth A/B/C pillars • Cloth sunvisor (driver & passenger) • Leatherette console box • Console storage box • Rear luggage cover • Amb lighting • EV mood lighting film garnish • Paddle shifter (lever type) • Electrochromatic inside rear view mirror
		Seats	Leather & wool woven seat cover • Leatherette dashboard • Manual headrest adjustment (Driver & Passenger) • Electric Seat Adjustment (driver & passenger) • Driver seat with memory function • Electric lu support (driver) • Electric height adjuster (driver & passenger) • Electric cushion tilt-up (driver & passenger) • 60:40 split back folding for rear sets
Sport		Safety	Driver & passenger airbag • Driver knee airbag • Front thorax & pelvis, side curtain (front & rear) airbag • Center side (front) airbag • ABS + ESC + DBC + HAC + TSA (Trailer Stability Assist) + MCB (Multi-Col Brake) • eCall (Europe) • Isofix child anchor: upper & lower (rear) • Child door lock (auto) • Rain sensor • Seat occupant detection
		Advanced safety	HDA (Highway Driving Assist) • SCC (Smart Cruise Control) with stop & start • Rear BCA (Blind-spot Collision-avoidance Assist) • LKA (Lane Keeping Assist) • FCA (Forward Collision-avoidance Assist) (car/pr trian/bicycle) • ISLA (Intelligent Speed Limit Assist) • MSLA (Manual Speed Limit Assist) • FCA-J (Forward Collision-avoidance Assist - Junction Turning) • LFA (Lane Following Assist)
		Infotainment	14.5 inch screen with navigation and DAB radio • Apple CarPlay & Android Auto • Genesis Connected Services • Steering wheel audio remote control • Bluetooth with voice recognition • Speakers front d Speakers rear door low • Tweeter, external amp & centre (front) speaker • Wireless phone charger • 8 inch dashboard cluster TFT display • Front & rear parking sensors • RVM (Rear View Monitor camera) dynamic guidelines on screen • Finger print reader authentication
		Convenience	Electric tilt & telescopic steering wheel with memory function • EPB (Electric Parking Brake) with autohold • Smart key & button start • Immobilizer • Central door lock driver's & passenger's control • rear (2 ports) • Drive mode select • Electric rear tailgate opening & height adjustable • Power outlet for rear (lower center console) • Power outlet for trunk (RH) • USB charger console front (2 ports) • Fro conditioning with dual zone adjustment • Rear air condition (manual) • Console ventilation duct • 2nd row heating floor output • Auto window defogger • Standard interior air filter • Rear side & backlite pr glass • Trailer package: wiring only
		BEV specific	400 V / 800 V charging technology • eTerrain Mode • i-Pedal • Smart regenerative braking • Boost mode • Domestic cable (AC) ICCB (in cable control box) type 2 mode 2 • Public charging cable (AC) t mode 3 • Battery heating system • Heat pump • Battery pre-conditioning

COLOURS AND TRIM


EXTERIOR COLOURS



INTERIOR COLOURS



TRIM



```
Sport
Optional
```

Some illustrations show optional equipment.



19" Alloy Front Machined _{Sport}





Summer Pilot Sport 4 SUV 235/55 R19 105 W

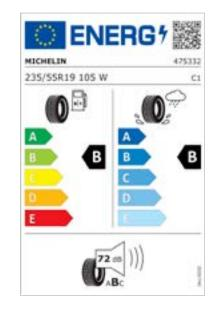


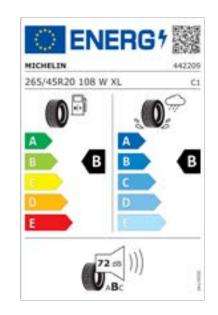
20" Alloy Dark Sputtering Sport





Summer Pilot Sport EV GOE 265/45 R20 108 W XL





OPTIONAL EQUIPMENT

		Available options	
	Technology Pack	Reverse PCA (Parking Collision-avoidance Assist) • Dual front LED headlamps (low & high projection) with adaptive driving beam • 12.3 inch dashboard cluster 3D TFT display • Head-up display • Technology Pack FCA-JX (Forward Collision-avoidance Assist - Junction turning & crossing) • RSPA (Remote Smart Parking Assist) • SVM (Surround View Monitor) • Advanced seat occupant detection with radar sensor • BVM (Blind-spot View Monitor) • HDA II (Highway Drive Assist)	
	Comfort Pack	Electrochromatic outside rear view mirror • Heated seats (front) • Heated steering wheel • Rear air condition: auto temp. control (3rd zone) • Premium air filter	1,390€
	Comfort Seat Pack	Ergo motion seats (driver & passenger) (massage function) • Electric lumbar support (passenger) • Electric cushion extension (driver & passenger) • Electric side bolster (driver & passenger) • Lower cushion air support system (driver) • Ventilated seats (front) • Touch power seat adjustment switch	1,920 €
	Lexicon Audio System	Lexicon audio system • Speakers rear quarter • Tweeter (front & rear), external amp (mid) & center speaker (front) • Active road noise canceling	
Sanat	2nd row Comfort Seat Pack	Laminated rear glass • Heated seats (front & rear) • Manual rear side curtain	650€
Sport	Nappa Leather Seat Pack	Nappa leather seat cover • Suede headlining • Suede A/B/C pillars • Suede sunvisor (driver & passenger)	2,720€
	Vehicle-to-Load-Package (V2L)	Vehicle to load outside plug • Vehicle to load inside plug	1,040€
	Sunroof Pack	Electric panoramic sunroof • Personal lamp (LED)	
	Interior trim	Aluminium interior garnish	140 €
	Wheels	Alloy wheels 20 inch	740€
	Brake Caliper White	Brake caliper colour white	330€

TECHNICAL SPECIFICATIONS

BATTERY & E-MOTOR

AWD
1-step gearbox
360 kW (490 PS)
180 kW (245 PS)
180 kW (245 PS)
700 Nm
Li-ion
77.4 kWh
697 V
482.3 kg
7 kW (Single-phase) / 11 kW (Three-phase)
240 kW

CHARGING CABLES

Domestic Cable (AC) ICCB (In cable control box)			
Length	5 m		
Max. Voltage	230 V		
Max. Amperage	12 A		
Туре	Type 2 <-> Type E		
Public charging cable (AC) Type 2 Mode 3			
Length	5 m		
Max. Voltage	480 V		
Max. Amperage	32 A		
Туре	Туре 2 <-> Туре 2		

BODY

No. of doors / seats	4 / 5
Length/Height	4715 mm / 1630 mm
Width mirror folded	1995 mm
Width mirror deployed	2165 mm
Wheelbase	2875 mm
Overhang, front / rear	845 mm / 995 mm
Minimum ground clearance	174 mm
Minimum turning circle	11.5 m
Mass in running order (minimum)	2310 kg
Max. laden mass	2845 kg
Roof load	100kg
Trunk volume rear (min / max)	503 l / 1678 l
Trunk volume front ("Frunk")	25 l
Coefficient of drag	0.29
Max. towing capacity (braked/unbraked)	1800 kg / 750 kg

DRIVING DYNAMICS AND SAFETY

Suspension type, front	Mcpherson Strut
Suspension type, rear	Multi Link
Brake type, front	ventilated / Ф360X34t
Brake type, rear	ventilated / Ф345X20t

PERFORMANCE

Acceleration 0–100 km/h (Boost deactivated / activated)	4.8 / 4.2 sec
Acceleration 80–120 km/h (Boost deactivated / activated)	2.8 / 2.5 sec
Top speed	235 km/h
Noise Level, moving	69 dB(A)

VEHICLE TO LOAD CAPACITY

Max. power	3.7 kW

* The consumption and emission values shown on the Genesis website are based on the Worldwide Harmonised Light Vehicles Test Procedure (WLTP). Further information on the WLTP measurement procedures can be found at www.genesis.com/de/en/wltp.html. The optional equipment you have selected during configuration may result in your configured model corresponding to a different approved vehicle type than a vehicle without the optional equipment. This may also cause deviations in the values for the configured model.

For more information on official fuel consumption and CO₂ emission data for new cars, please refer to the 'Guide on the Fuel Economy, CO₂ Emissions and Power Consumption of All New Passenger Car Models Offered for Sale on the German Market' published free of charge by DAT Deutsche Automobil Treuhand GmbH, Hellmuth-Hirth-Straße 1, D-73760 Ostfildern, Germany, www.dat.de/co2/.

¹⁸ minute charge is based on 800 V from ultra-rapid chargers (350 kW). Actual charging time will vary and is dependent on a number of factors including battery temperature, condition and age, ambient temperature and the power provided by the charger. Charge time increases in cold weather and if battery temperature activates safeguarding technology.

Published in November 2023 | Prices are subject to change

ELECTRIC ENERGY CONSUMPTION WLTP*

Electric consumption combined (19 inch rim / 20 inch rim)	19.2 / 19.9 kWh/100 km
Electric consumption city (19 inch rim / 20 inch rim)	14.8 / 15.4 kWh/100 km
Range combined (19 inch rim / 20 inch rim)	455 / 445 km
Range city (19 inch rim / 20 inch rim)	590 / 581 km

CHARGING TIME

18 Minutes ¹
73 Minutes
7h 20m
34h 20m